UNINETT WebRTC-Efforts

- Stefan Otto
- stefan.otto@uninett.no





WebRTC@Uninett 2014 first contact

- Experiments with network setups (first Jitsi meet installation)
- Turnserver setup
- Student practice work
 - one to one communication (v/a) webclient + server)
- Sommerstudent: communication client:
 - A/V, Chat, File exchange, Presence + integration with norwegian identity provider (feide)



WebRTC@Uninett 2015

- Started GÉANT WebRTC (Service Activity 8 T2)
 - Investigate WebRTC as technology & make a plan
- Tests with Pexip & Acano
 - Virtuell meeting room concept
 - Translate between Lync/S4B, Skype, SIP, H323
 WebRTC automatically
- Jitsi meet as experimentell service



WebRTC@Uninett 2016

- GÉANT SA8T2
 - Made recommendations for future work
 - Federated STUN/TURN Service
 - Rendezvous (Jitsi meet)
 - WebTut
- Joined GÉANT4-2 JRA4 T5
- National videobridge: Acano/Cisco
- KnockPlop



KnockPlop

- Inspired by appear.in
- Started from a simple survey while national technical meeting
 - Should we provide our own appear.in like service? → YES
- Go to the startpage and type a room name
- Share your URL: startpage/room
- Audio/Video p2p (many to many)
- Automatic layout
- Mute (audio or video)
- Fullscreen
- Demo



KnockPlop

- client+server 100% pure Javascript
- Server:
 - 100% nodejs (express + socketio)
 - Deliver webclient
 - Signaling over websocket (socketio)
- Client
 - (jquery+bootstrap)



KnockPlop future plans

- Experimentell pilot in Norway
- Federated STUN/TURN integration
- User login (eduGain)
- Screensharing
- Manual Quality control from user (resolution)
- Choose media sources
- Separate Signaling / media handling / GUI
- Mirror / connection test
- Kurrento integration

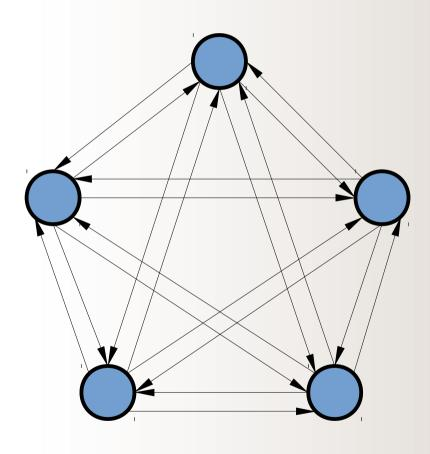


KnockPlop future plans

- Desktop/Application sharing
- File sharing (webtorrent)
- Chat
- Room control
 - Lock / KickOut
 - Claim / Release(To)
 - Limit user number (queue system, helpdesk)
 - Save room properties (fast installations)
 - Remote control
- https://github.com/so010/knockplop



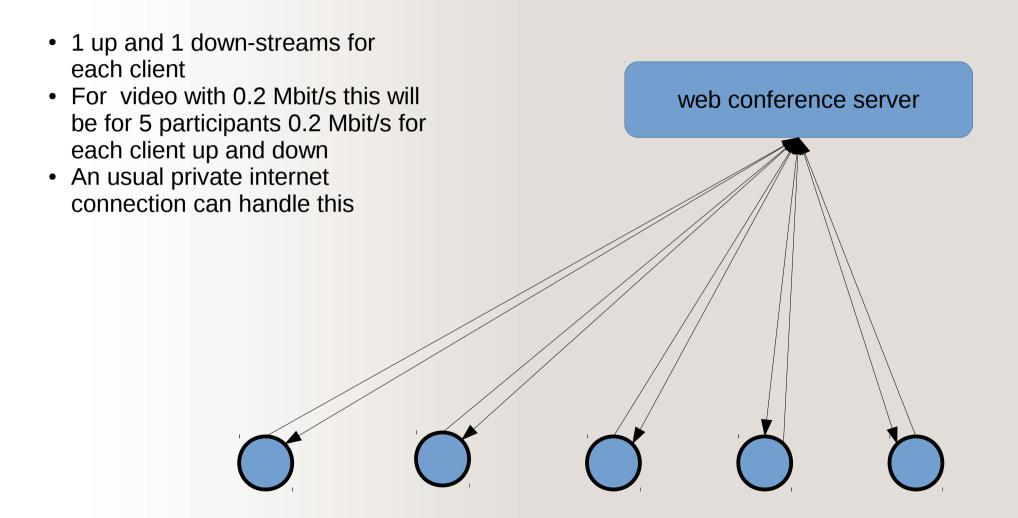
Multi-part p2p communication



- (n-1) up and down-streams for each client
- For video with 0.2 Mbit/s this will be for 5 participants 1 Mbit/s for each client up and down
- This outperfoms an basic private ADSL uplink connection
- This will exclude low bandwithclients from the communication when number of participants > 5

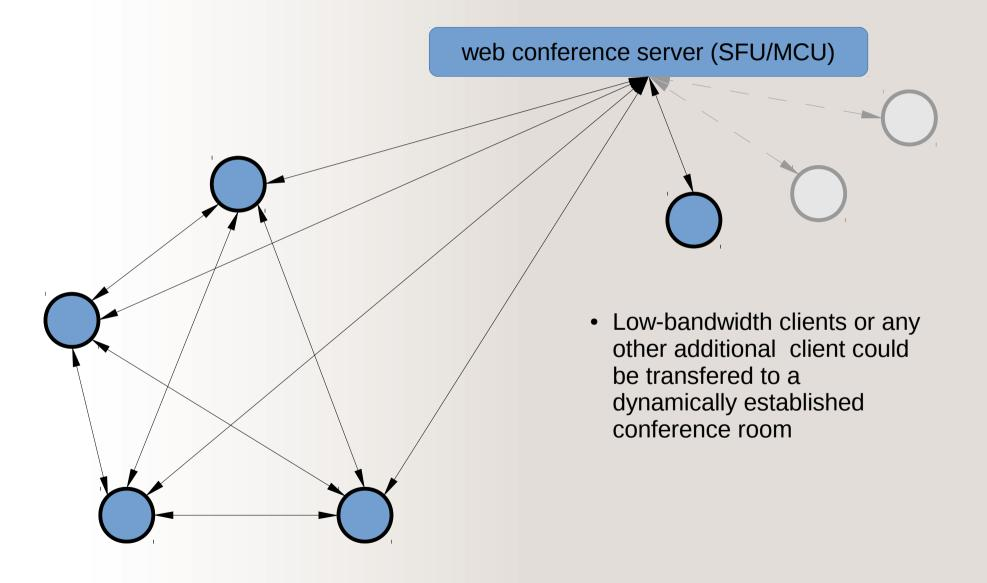


Classic web-conference





p2p with central web conference





Thanks

